

WARRANTY:

None

Product Support Bulletin 2008-009

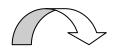
245 W. Forest Hill Avenue Oak Creek, WI 53154

Contact: Gary D. Van Deluyster, Service Manager - Phone: 800-445-9258 - Fax: 414-766-2260

Maintenance of Way ~ Work Equipment Bulletin

DATE:	December 8, 2008	
SUBJECT:	Hand Controller Stop Ring Kit - 98760035	
RATING:	DIRECTIVE (Action is required)	ALERT (Potential Problem)
	INFORMATION (Action is optional)	X PRODUCT IMPROVEMENT (Enhance Product)
MACHINE MODEL(S):	TRIPP	
SERIAL NUMBER(S):	760125-760241	
SUMMARY:	The Joystick Control Handle can break if the Joystick Valve, 1691117, is moved too far or moved with too much force. To help prevent this, the 98760035 Stop Ring Kit has been designed and is now available.	
OPERATIONAL IMPACT:	If the Joystick Control Handle breaks off, there is no way for the operator to move the Tie Exchanger up and down or in and out. In this situation, the machine can'remove or insert ties. Installing the 98760035 Stop Ring Kit will help prevent handle breakage and reduce machine downtime.	
ACTION:	The kit consists of the Stop Ring, p/n 75760173 , cable clamps, mounting hardware and installation instructions. See Figure 1 on Page 2 for the parts included in the kit. The Joystick Valve will have to be removed to install the Stop Ring. Installation of the kit should take about 30 minutes. The installed kit is shown in Figure 2 on Page 2.	

Page 1 of 2 Please Turn the Page






Figure 1 Components of Kit 98760035




Figure 2
Kit 98760035 Installed in Cab of TRIPP Machine